# PRE-QUALIFICATION DOCUMENT (PQD)

FOR

# PRE-QUALIFICATION OF FIRMS/ JOINT VENTURES AS SUPPLY & SERVICE COMPANIES FOR INSTALLATION OF SOLAR SYSTEMS FOR OPERATING HIGH EFFICIENCY IRRIGATION SYSTEMS ON FARMERS' FIELDS

UNDER

# **PROMOTION OF HIGH VALUE AGRICULTURE THROUGH PROVISION OF CLIMATE SMART TECHNOLOGY PACKAGE**



DIRECTORATE GENERAL AGRICULTURE (WATER MANAGEMENT) PUNJAB 21- DAVIS ROAD, LAHORE

June, 2018

# **TABLE OF CONTENTS**

| 1.  | INTRODUCTION  | 3  |
|-----|---|----|
| 2.  | PROJECT OBJECTIVES  | 4  |
| 3.  | KEY PROJECT COMPONENTS  | 4  |
| 4.  | COST SHARING FOR PROVISON OF SOLAR SYSTEM                       | 5  |
| 5.  | PROVISION OF SOLAR SYSTEMS TO THE FARMERS ON HEIS SITES         | 5  |
| 6.  | APPROVED IMPLEMENTATION PROCEDURE                               | 8  |
| 7.  | ELIGIBILITY CRITERIA FOR PREQUALIFICATION OF SUPPLY AND SERVICE |    |
| COI | MPANIES   | 11 |
| 8.  | PROPOSAL EVALUATION   | 11 |
| 9.  | PROPOSAL SUBMISSION   | 13 |

#### **1. INTRODUCTION**

Agriculture is a crucial driver of economic development in Punjab. It contributes a quarter to Punjab' GDP and about half of total provincial manpower depends on agriculture for their livelihood. Punjab is country's agricultural and economic heartland that contributes to about 80 percent of country's food requirements. More than 70 percent cropped area of the Pakistan's Indus food machine is situated in the Punjab and over 90 percent of province's agricultural production comes from irrigated lands. About two third of the population residing in rural areas rely directly or indirectly on this sector for their livelihood.

Despite critical significance of irrigated agriculture to national as well as provincial development, it could not perform sustainably mainly due to lack of modernization of agricultural operations leading to colossal loss of precious inputs resulting in low productivity.

Government of the Punjab is committed to revamp the agriculture sector to utilize its full potential to drive prosperity in the province for wellbeing of the farmers. Punjab Growth Strategy (PGS), 2018 envisions making a secure, economically vibrant, industrialized and knowledge-based province, which is prosperous and where every citizen can expect to lead a fulfilling life. PGS also envisages to enhance growth in agriculture by facilitating productivity improvement, increasing competitiveness in agriculture marketing & trade by providing a conducive climate for private sector investment, improving supply chain and value addition.

The Chief Minister, Punjab has approved "Khadim-e-Punjab Kissan Package" to stimulate agricultural growth in the province. The CM Kissan Package comprises of several initiatives for facilitating small farmers to improve crop productivity and farm returns. "Promotion of High Value Agriculture through Provision of Climate Smart Technology Package" is one of such initiatives costing Rs.4.7 billion aimed at facilitating farmers to adopt high value agriculture. It envisages provision of 80% subsidy for installation of solar systems for operating high efficiency irrigation systems on 20,000 acres (installed under Punjab Irrigated-Agriculture Productivity Improvement Project) and 50% subsidy for installation of tunnels on 3,000 acres for growing off-season vegetables.

## 2. **PROJECT OBJECTIVES**

The key objective of the project has been designed to maximize productivity of precious crop production inputs (water, fertilizer, energy etc.), besides enhancement in crop yields. The undertaking will have following key objectives.

- i) Enhance crop and water productivity through optimal use of water and non-water inputs by application of modern irrigated agriculture development technologies.
- ii) Support production of off-season vegetable through tunnel technology to meet the domestic demands and for export.
- iii) Promote use of renewable energy in agriculture for promoting irrigated agriculture in remote areas.
- iv) Build farmers' capability at grassroots level for growing high value crops to get higher farm returns for alleviating poverty.
- v) Create job opportunities in rural areas through introduction of climate smart technologies for high value irrigated agriculture.

The proposed project objectives are consistent with overall objectives of the agriculture sector for increasing farm productivity, ensuring food security, reducing cultivation costs, enhancing farm returns, economic uplift of small farmers, and improving agricultural economy of the country as a whole.

### 3. KEY PROJECT COMPONENTS

The technologies under the proposed project will result in productivity enhancement, efficient resource management, crop diversification, better quality produce and promotion of environment friendly free energy source. Major activities to be carried out under the proposed project would include, inter alia, the followings.

- a) Creation of awareness and mobilization of farmers to adopt Hi-Tech agriculture technologies for crop and water productivity enhancement.
- b) Provision of Solar Systems to the farmers for operating High Efficiency Irrigation Systems on **20,000** acres.
- c) Support farmers for installation of tunnels on **3,000** acres at HEIS installed farms for growing high value crops/ off season vegetables.



Figure-1: Climate Smart Technology Package

### 4. COST SHARING FOR PROVISON OF SOLAR SYSTEM

The government will provide **80 percent** of total solar system cost as subsidy and remaining **20 percent** will be borne by the participating farmers. This will encourage the farmers for adoption of this new intervention, which may result in greater demonstration effect for up-scaling the technology. The beneficiary farmers will also be responsible for operation and maintenance of installed systems.

#### 5. PROVISION OF SOLAR SYSTEMS TO THE FARMERS ON HEIS SITES

Nature has blessed Pakistan with abundance of renewable energy resources, which have not been harnessed appropriately. Replacing or supplementing the conventional fuels for operating high efficiency irrigation system sites with solar energy seems workable option as sunlight is available for more than 300 days a year in Pakistan/ Punjab with about 8 hours effective daylight period. Most parts of the Punjab receive adequate solar radiation intensities over 5 Kw/m<sup>2</sup>/day (**Figure-2**). Its seasonal variations are also within acceptable limits. The arid/semi-arid climate of the Punjab, therefore, provides ideal conditions for adoption of solar energy for operating irrigation water pumps. Although solar is one of the renewable energy sources for pumping water but at the same time it has certain limitations in the form of high initial cost and non-availability of locally manufactured equipment.

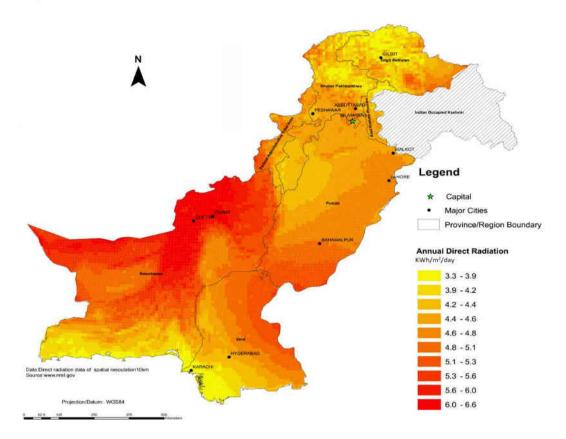


Figure-2: Prospects of Solar Radiation in Punjab

Presently, solar powered water pumps are globally restricted to applications where other energy sources are not feasible/available. The technology is advancing steadily, especially in the developing world like Asia and Africa. Its main uses have, however, been for drinking and small scale irrigation. The Indian government is subsidizing solar water pumping systems on a small scale for these purposes in few states like Rajasthan, Gujrat, and Haryana. Rajasthan government is currently providing subsidy for installation of solar tubewells in 16 districts for irrigating orchards & vegetables with drip system. Likewise, the government of Gujrat is subsidizing 500 solar water pumps to promote high-tech agriculture.

Similarly, in Pakistan, a few solar water pumps were installed by Thardeep Rural Development Program (TRDP) in Kasbo and Rarrkua villages of Nagarparkar district, which are being used to operate family drip systems for growing vegetables/fruits on 2-3 acres. Moreover, solar energy operated small size tubewells have been installed privately at few sites in Punjab for irrigation purposes. The Punjab Agriculture Department has also implemented a pilot scheme for testing of solar powered tubewells at nine (9) selected government farms. The above said experiences have revealed that although solar water pumping system has high initial cost but it is:

- system having trouble free operation once installed
- a reliable option, especially for remote areas, and;
- more effective if used with drip irrigation.

Use of solar energy for pumping water offers many advantages as compared to traditional paraphernalia such as a diesel engine or electricity operated tubewells/pumps. Solar water pumping system will have following advantages, with albeit some limitations. The major impediment is the low energy output (wattage) available with present affordable systems.

| Advantages   | Limitations  |
|--|--|
| <ul> <li>Non-dependant on conventional<br/>energy (fuel and electricity)</li> <li>Little maintenance</li> <li>Easy to operate and maintain</li> <li>Uninterrupted water supply for<br/>irrigation during day time</li> <li>Potentially long panel life</li> <li>Feasibility in remote areas</li> <li>Environment friendly</li> </ul> | <ul> <li>High initial capital cost</li> <li>Unfamiliar technology</li> <li>Equipment economical for only low discharges</li> <li>Actual economical life not yet established</li> <li>Susceptible to theft and vandalism</li> </ul> |

It has, accordingly, been planned to install solar systems at suitable / selected HEIS sites for operating the HEIS to lift water from water storage ponds filled with canal/ groundwater and irrigating the crops with HEIS. Site specific direct coupling with groundwater and gravity systems may also be allowed in special circumstances. These arrangements will help to ensure timely availability of irrigation water for crops, particularly at their critical stages through uninterrupted water supply from solar units. It is indicated that subsidized standard solar system would have the capacity to irrigate upto 15 acres HEIS site by managing its irrigation frequency. The area under solar system would, therefore, be considered equal to HEIS acreage for reporting purpose. The concept has been illustrated in **Figure-3 and 4**.

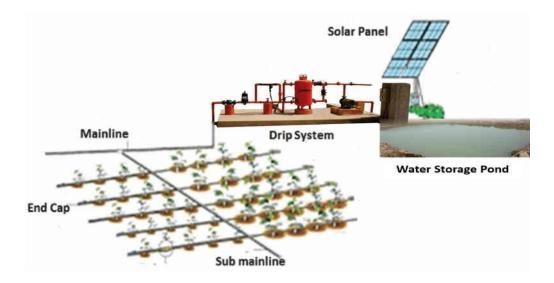


Figure-3: Typical Layout of Solar Powered Drip System (Storage Pond)

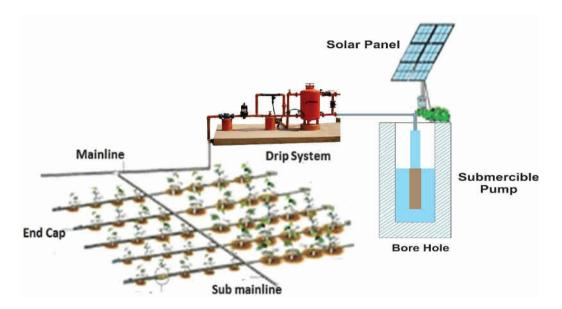


Figure-4: Typical Layout of Solar Powered Drip System (Direct Groundwater Pumping)

### 6. APPROVED IMPLEMENTATION PROCEDURE

- a) It has been planned to provide solar systems to the farmers who are willing/ have already installed HEIS under the proposed project.
- b) Agriculture Department will develop standards & specifications of solar equipment and get it standardized through standardization committee (Annexure-A). The department will also pre-qualify the eligible supply & service companies (SSCs) for installation of solar system at HEIS site. Prequalification Committee (PQC) already constituted under the PIPIP will carry out these tasks and may co-opt additional members for assigned tasks. Alternatively, the task may be assigned to SSC already prequalified for installation of HEIS.

- c) Applications will be submitted by the farmers individually on a prescribed application form and only one member of the family will be eligible. Application forms will be available free of cost in the office of Deputy Director Agriculture (OFWM).
- d) The application will be accompanied by an affidavit containing following declarations for which necessary documents would also be attached to support the claims.
  - i) Canal/ pumped water stored in water storage pond is fit for irrigation
  - ii) Farmer has installed or installing drip irrigation system along with water storage pond being/ to be fed through canal/ groundwater
  - iii) The beneficiary is ready to contribute his share as per approved cost sharing formula as well as willing to bear post installation maintenance costs
  - iv) Applicant is not a defaulter of any government organization or financial institution
  - v) Applicant is willing to get requisite training on operation & maintenance of solar system
  - vi) The beneficiary farmer agrees to use solar system for operating HEIS only
  - vii) The farmer will not sell/ transfer/ handover to any other person in any form within two years
  - viii) The applicant will pay back entire subsidy in case of violation of terms and conditions of subsidy
  - ix) The farmer will be responsible for any physical damage/theft and its rectification at own cost
  - x) The farmer will abide by all directions/ decisions of the department/ authority
- e) The applications will be scrutinized against approved criteria and eligible applicants will be advised to approach the pre-qualified/designated HEIS SSC of their own choice for survey, design, and cost estimation of the selected system.
- f) In case of applications more than the allocated quota/ available facility in a specific district, the allotment committee under chairmanship of EDO (Agri.)/ Director Agriculture (OFWM) concerned will do balloting/ finalization of farmers on the basis of technical feasibility.
- g) The selected SSC will survey the site, prepare design and bill of quantity (BOQ), and submit the same to the project consultants for review and approval.
- h) The farmer, after approval of design and cost estimates, will be advised by the concerned Deputy Director Agriculture (OFWM) to deposit his/her entire share in the form of pay order/bank draft drawn in favour of selected

SSC, which will be transmitted to Director General Agriculture (Water Management) for issuance of work order.

- i) The work order will be issued by the DGA (WM) and SSC will be bound to deliver the solar equipment alongwith other accessories as per BOQs at site within the prescribed time frame in mentioned Tri-partite Agreement or work order.
- j) The delivered equipment will be inspected against approved specifications and BOQs by the project consultants.
- k) After inspection of the delivered equipment, 50 percent of the system cost including pay order/ bank draft submitted by the farmer and remaining from the project funds will be paid by the DGA (WM) on recommendation of the consultants conveyed by concerned DDA (OFWM).
- The SSCs will complete the installation of solar system within 30 days after delivery/inspection of equipment. The installed system will be verified by the project consultants for its performance as per approved design and specifications.
- m) The consultants will ensure that coupling of solar system with HEIS is according to the approved guidelines, compatibility, and performs successful operation of the HEIS.
- n) The performance of installed solar system will be evaluated in terms of operation, design and discharge efficiency etc. and solar system will be handed over by the SSC to the beneficiary farmers in the presence of consultants and departmental representatives. At the time of handing over the system, the SSCs would ensure that
  - i) farmer of each site has been trained in operation & maintenance of the solar system;
  - ii) logbook has been provided to the farmers;
  - iii) O&M manual in Urdu has been provided to the farmer; and
  - iv) Warranty card of the equipment has been handed over to the farmer.
- o) On the recommendation of the project consultants conveyed through DDA (OFWM), DGA (WM) will make 40% payment to the SSC by keeping 10% as retention money, which will be released after two-year on successful system operation.
- p) Concerned Deputy Director Agriculture (OFWM) will submit monthly report to the Director Agriculture (OFWM) and Director General Agriculture (Water Management) Punjab on performance of the installed solar system.
- q) The SSCs will be bound to provide the post installation services for at least two years.

# 7. ELIGIBILITY CRITERIA FOR PREQUALIFICATION OF SUPPLY AND SERVICE COMPANIES

The firms/ joint ventures (having capacity to deliver the complete package of services including survey, design, supply of equipment/ materials, installation & commissioning and post installation back up support viz-a-viz operation & maintenance services for complete system) with the following strength/ background would be eligible for prequalification as SSCs for the project period, which will be renewed every year based on satisfactory performance.

- (i) The local firms are encouraged to make joint ventures with the foreign firms/principle. In case of joint venture of local firm with foreign principal, the experience of later elsewhere in the world may be considered. The joint venture agreement would be required for the purpose;
- (ii) If the applicant is consortium of firms, there must be a leading firm appointed through a Power of Attorney executed by all other consortium members;
- (iii) Must have an office in Pakistan preferably in the Punjab and have/ willing to establish at least three (3) sub-offices/ dealerships/ after sales service centers at divisional level in the province;
- (iv) Must be registered with Income Tax and Sales Tax Departments (Attach NTN & STN Registration Certificates supported by active NTN& STN);
- (v) Must be in business for last three years;
- (vi) Must have experience of completing similar assignments preferably installation of at least 10 solar powered water pumping systems during last three (03) years (Attach following documents to justify the experience claim):
  - list of completed and on-going projects with location, components, size/scope, cost, period etc
  - List of Clients
  - Type of Solar systems installed
  - Any additional document to support relevant experience
- (vii) Must possess inventory of solar equipment as per standards & specifications approved by the Punjab Agriculture Department to install solar systems for operating HEIS for 50 acres (provide list of inventory);
- (viii) Must have mix of professional staff including minimum two Electrical Engineers, two Agricultural Engineers, and five Technicians (Diploma in Electrical/Mechanical) (Provide list of staff and their CVs indicating qualifications, their registration with professional institutions & relevant experience supported by relevant documents. The firm will also furnish undertaking to recruit the additional staff as per project requirements, if needed);
- (ix) Must have minimum average annual turnover of Rs. 3 million (Attach acceptable document like audited financial statements, tax declaration/ returns etc.);
- (x) Must be manufacturer or distributor or authorized dealer of specific make of solar systems meeting approved technical specifications of the Punjab

Agriculture Department and must agree to supply compatible complete unit including PV panels and essential accessories (Attach valid sole distributor certificate, complete specifications of PV panels and required accessories alongwith origin certificate of equipment, brochure etc.);

- (xi) Must provide affidavit confirming that (a) applicant firm/ joint venture have never been blacklisted by any government department. (if ever black listed, then provide the case history, current status of the firm regarding this decision) (b) all the information provided by the applicant firm/ joint venture are correct (c) the firm will provide compatible solar equipment as per approved standards & specifications and (d) the firm will deploy staff as per project requirement/ directions of the Client; and
- (xii) Must attach pay order/ bank draft amounting to Rs. 10,000/- in the name of Director General Agriculture (Water Management) Punjab, Lahore as non-refundable processing fee for pre-qualification.

Duplicate Proposal (one original and one copy sealed in separate inner envelops which must be put in one outer envelope) will be submitted in the office of the Director General Agriculture (Water Management) Punjab, Lahore till 25 July, 2018 during office hours. The proposal should be in English language and all supporting documents must be in English or Urdu language. The documents must be arranged in the sequential orders according to above mentioned eligibility criteria and pages numbered properly. The proposals must be complete in all respect as the incomplete applications will be rejected being non-responsive. . A pre-qualification committee already constituted by the Agriculture Department will evaluate the proposals/ offers and decide about acceptance/ rejection of proposals. The interested firms/ JV may collect additional information and pre-qualification document (PQD) free of cost immediately from office of the undersigned or may download the same from OFWM website (www.ofwm.agripunjab.gov.pk). A preproposal meeting to clarify the requirements for pre-qualification to be included in the proposals, will be organized on July 13, 2018 (Friday) at 10:00 am in the committee room of Directorate General Agriculture (Water Management) Punjab, 21-Davis Road, Lahore.

#### **PROPOSAL EVALUATION**

The evaluation of proposals will be carried out on the basis of applicant firm(s)/joint venture(s) responsiveness to the eligibility criteria/ requirement. A Pre-Qualification Committee (PQC) already constituted by the Agriculture Department will evaluate the proposals and decide about acceptance/ rejection of the proposals. Any

misinformation, false and forged statement will lead to disqualification from being shortlisted/ pre-qualified and any other action as per the applicable law.

## 8. PROPOSAL SUBMISSION

The proposals/ applications will be submitted in the office of Director General Agriculture (Water Management) Punjab, Lahore. The interested firms/ Joint Ventures may collect additional information and pre-qualification document from office of the undersigned.

> Director General Agriculture (Water Management) Punjab 21-Agha Khan Soyyum (Davis) Road, Lahore, Pakistan Tel: +92-42-99200703 Fax: +92-42-99200702 Email: <u>pipipwm@gmail.com</u>

#### (Polycrystalline 60 cell series)

| Sr. No. | Item/Feature                                       | Specification   |
|---------|--|---|
|         | Application  | To absorb the sunlight as a source of energy to generate electricity  |
| 1       | Capacity and series type                           | 250 to 290-Watt Poly 60 cell series   |
| 2       | Solar Cell   | Polycrystalline silicon   |
| 3       | Module Efficiency                                  | ≥15.5 %   |
| 4       | Power tolerance                                    | Positive tolerance only   |
| 5       | Operating temperature                              | from -20° to +80° Celsius   |
| 6       | International standards compliance                 | IEC61215:2005, IEC61730-1-2. Valid TUV Certification.   |
| 7       | Identification                                     | Barcode   |
| 8       | Labeling & Import Data                             | Name of Manufacturer, Unique Model Number and Serial Number,<br>Maximum Performance Pmax, Maximum Power voltage Vmp,<br>Maximum Power Current Imp, Open Circuit Voltage Voc, Short Circuit<br>current Isc, Month and year of manufacturing (the age of the module<br>must not be more than one year at the time of installation). |
| 9       | Junction Box                                       | PVC   |
| 10      | Junction Box Standard                              | IP67 and above  |
| 11      | Performance Warranty                               | 25 years i.e, insurance backed warranty (Manufacturer warranty on letter head), global irrevocable and immediate insurance-backed with 3 <sup>rd</sup> party policy rights of operation. Performance warranty will be linear.   |
| 12      | Materials and workmanship warranty                 | 10 years Free   |
| 13      | Power Output Warranty                              | Power output within 10 years Shall not fall below 90%. Power output within 25 years Shall not fall below 80%.   |
| 14      | Degradation  | Panels should be Potential Induced Degradation (PID) free/anti PID / PID resistant  |
| 15      | Origin   | Imported Tier 1 Manufacturer  |
| 16      | Temperature Coefficient of<br>Maximum Power (Pmax) | ≤ -0.43% / °C   |
| 17      | Minimum efficiency at 200W/m2<br>(25°C, AM 1.5)    | Equal to or more than 95% of the module efficiency at STC   |
| 18      | Connector  | MC4 equivalent connectors   |

Specifications approved by Esse on 29.09.2012

6 hr

Senior Technical Officer Purchase Cell Agriculture Department Lahore.

| Sr. No. | Item/Feature                                       | Specification  |
|---------|--|--|
|         | Application  | To absorb the sunlight as a source of energy to generate electricity   |
| 1       | Capacity and series type                           | 300 to 360-Watt Poly 72 cell series  |
| 2       | Solar Cell   | Polycrystalline silicon  |
| 3       | Module Efficiency                                  | ≥16 %  |
| 4       | Power tolerance                                    | Positive tolerance only  |
| 5       | Operating temperature                              | from -20° to +80° Celsius  |
| 6       | International standards<br>compliance              | IEC61215:2005, IEC61730-1-2. Valid TUV Certification.  |
| 7       | Identification                                     | Barcode  |
| 8       | Labeling & Import Data                             | Name of Manufacturer, Unique Model Number and Serial Number,<br>Maximum Performance Pmax, Maximum Power voltage Vmp,<br>Maximum Power Current Imp, Open Circuit Voltage Voc, Short Circuit<br>current Isc, Month and year of manufacturing (the age of the module<br>must not be more than one year at the time of installation) |
| 9       | Junction Box                                       | PVC  |
| 10      | Junction Box Standard                              | IP67 and above   |
| 11      | Performance Warranty                               | 25 years i.e, insurance backed warranty (Manufacturer warranty on letter head), global irrevocable and immediate insurance-backed with 3 <sup>rd</sup> party policy rights of operation. Performance warranty will be linear   |
| 12      | Materials and workmanship warranty                 | 10 years Free  |
| 13      | Power Output Warranty                              | Power output within 10 years Shall not fall below 90%. Power output within 25 years Shall not fall below 80%.  |
| 14      | Degradation  | Panels should be Potential Induced Degradation (PID) free/anti PID /<br>PID resistant  |
| 15      | Origin   | Imported Tier 1  |
| 16      | Temperature Coefficient of<br>Maximum Power (Pmax) | ≤ -0.43% / °C  |
| 17      | Minimum efficiency at 200W/m2<br>(25°C, AM 1.5)    | Equal to or more than 95% of the module efficiency at STC  |
| 18      | Connector  | MC4 equivalent connectors  |

#### (Polycrystalline 72 cell series)

Specifications approved by ESSE on 29-09-2017

Cudir

Senior Technical Officer Purchase Cell Agriculture Department Lahore.

| Sr. No. | Item/Feature                                       | Specification  |
|---------|--|--|
|         | Application  | To absorb the sunlight as a source of energy to generate electricity   |
| 1       | Capacity and series type                           | 250 to 290-Watt Mono 60 cell series  |
| 2       | Solar Cell   | Mono-crystalline silicon   |
| 3       | Module Efficiency                                  | ≥16 %  |
| 4       | Power tolerance                                    | Positive tolerance only  |
| 5       | Operating temperature                              | from -20° to +80° Celsius  |
| 6       | International standards compliance                 | IEC61215:2005, IEC61730-1-2. Valid TUV Certification.  |
| 7       | Identification                                     | Barcode  |
| 8       | Labeling & Import Data                             | Name of Manufacturer, Unique Model Number and Serial Number,<br>Maximum Performance Pmax, Maximum Power voltage Vmp,<br>Maximum Power Current Imp, Open Circuit Voltage Voc, Short Circuit<br>current Isc, Month and year of manufacturing (the age of the module<br>must not be more than one year at the time of installation) |
| 9       | Junction Box                                       | PVC  |
| 10      | Junction Box Standard                              | IP67 and above   |
| 11      | Performance Warranty                               | 25 years i.e, insurance backed warranty (Manufacturer warranty on letter head), global irrevocable and immediate insurance-backed with 3 <sup>rd</sup> party policy rights of operation. Performance warranty will be linear   |
| 12      | Materials and workmanship warranty                 | 10 years Free  |
| 13      | Power Output Warranty                              | Power output within 10 years Shall not fall below 90%. Power output within 25 years Shall not fall below 80%.  |
| 14      | Degradation  | Panels should be Potential Induced Degradation (PID) free/anti PID / PID resistant   |
| 15      | Origin   | Imported Tier 1  |
| 16      | Temperature Coefficient of<br>Maximum Power (Pmax) | ≤ -0.43% / °C  |
| 17      | Minimum efficiency at 200W/m2<br>(25°C, AM 1.5)    | Equal to or more than 95% of the module efficiency at STC  |
| 18      | Connector  | MC4 equivalent connectors  |

#### (Monocrystalline 60 cell series)

Specifications approved by esse on 29-09-2017.

Rudi

Senior Technical Officer Purchase Cell Agriculture Department Lahore.

| Sr. No. | Item/Feature                                       | Specification  |
|---------|--|--|
|         | Application  | To absorb the sunlight as a source of energy to generate electricity   |
| 1       | Capacity and series type                           | 300 to 360-Watt Mono 72 cell series  |
| 2       | Solar Cell   | Mono-crystalline silicon   |
| 3       | Module Efficiency                                  | ≥16.75 %   |
| 4       | Power tolerance                                    | Positive tolerance only  |
| 5       | Operating temperature                              | from -20° to +80° Celsius  |
| 6       | International standards compliance                 | IEC61215:2005, IEC61730-1-2. Valid TUV Certification.  |
| 7       | Identification                                     | Barcode  |
| 8       | Labeling & Import Data                             | Name of Manufacturer, Unique Model Number and Serial Number,<br>Maximum Performance Pmax, Maximum Power voltage Vmp,<br>Maximum Power Current Imp, Open Circuit Voltage Voc, Short Circuit<br>current Isc, Month and year of manufacturing (the age of the module<br>must not be more than one year at the time of installation) |
| 9       | Junction Box                                       | PVC  |
| 10      | Junction Box Standard                              | IP67 and above   |
| 11      | Performance Warranty                               | 25 years i.e, insurance backed warranty (Manufacturer warranty on letter head), global irrevocable and immediate insurance-backed with 3 <sup>rd</sup> party policy rights of operation. Performance warranty will be linear   |
| 12      | Materials and workmanship warranty                 | 10 years Free  |
| 13      | Power Output Warranty                              | Power output within 10 years Shall not fall below 90%. Power output within 25 years Shall not fall below 80%.  |
| 14      | Degradation  | Panels should be Potential Induced Degradation (PID) free/anti PID / PID resistant   |
| 15      | Origin   | Imported Tier 1  |
| 16      | Temperature Coefficient of<br>Maximum Power (Pmax) | ≤ -0.43% / °C  |
| 17      | Minimum efficiency at 200W/m2<br>(25°C, AM 1.5)    | Equal to or more than 95% of the module efficiency at STC  |
| 18      | Connector  | MC4 equivalent connectors  |

#### (Monocrystalline 72 cell series)

Specifications approved by esse on 29.09.2017.

En di Senior Technical Officer

Purchase Cell Agriculture Department Labore.

| Sr. No. | Item/Feature         | Specification   |
|---------|----------------------|---|
| 1       | Application          | Converts D.C voltage to A.C voltage and regulates the functions of the pump   |
| 2       | Standard Compliance  | IP65 or above   |
| 3       | Efficiency           | ≥95 %   |
| 4       | Туре                 | Wall mounted  |
| 5       | Free warranty period | 02 years from the date of certification including replacement and O&M service o<br>more as provided by manufacturer   |
| 6       | Built-in functions   | Variable Frequency Drive. Automatic Start and Stop with any input power (solar,<br>Grid and Generator). Self-diagnostic and self-Protection. Multi-string input with<br>failure. Dry run protection detection. MPPT (Maximum Power Point Tracking).   |
| 7       | Controls             | Digital controls with complete protective functions. Instantaneous output status<br>display (Speed / Power /Amps) etc. Intelligent Power module (IPM) with LED<br>displays or external display through smart phone for operating system. Data<br>logging (Optional), Ground fault monitoring. AC short circuit protection.<br>Under/Over Voltage & Over Current protection. Low Voltage Disconnect (LVD).<br>Overcharge Protection. Reverse Current Blocking. |
| 8       | Temperature range    | -10° to + 60° Celsius   |
| 9       | Rated output voltage | A.C and D.C rated voltage (single/three phase)/rated voltage matching with the<br>motor.  |
| 10      | Origin               | Imported  |

# TECHNICAL SPECIFICATION OF PUMP CONTROLLER/VFD

- Color

Senior Technical Officer Purchase Cell Agriculture Department Lahore. Agr

#### ANNEXURE III

#### TECHNICAL SPECIFICATIONS OF SUBMERSIBLE PUMP SET

| Sr No. | Items/Feature                  | Specification   |
|--------|--------------------------------|---|
| Subme  | rsible Pump                    |   |
| 1      | Materials                      | Impeller=AISI304, Housing= AISI304, Shaft= AISI304 (Stainless steel)                                |
| 2      | Specific Speed                 | 2900 rpm  |
| 3      | Pump set efficiency            | Greater than or equal to 55%  |
| 4      | Performance tolerance Standard | ISO9906   |
| 5      | Quality assurance              | Third Party inspection / Testing report   |
| 6      | Origin                         | Imported / Local  |
| 7      | Discharge                      | As per site Requirement   |
| 8      | Head                           | As per site Requirement   |
| Motor  |                                |   |
| 1      | Туре                           | Submersible Motor   |
| 2      | Materials                      | Stainless steel   |
| 3      | Rated Voltage                  | 220-240/380-440 V   |
| 4      | Voltage Tolerance              | ± 5% Volt   |
| 5      | Phase                          | Single/three  |
| 6      | Connection Standard            | DIN/NEMA  |
| 7      | Ingress Protection             | IP68 totally against the powder /the effects of the submersion to<br>precise conditions of pressure |
| 8      | Cooling Method                 | Water Cooled  |
| 9      | No of Poles                    | Two   |
| 10     | Frequency                      | 50Hz  |
| 11     | Thermal Protection             | PT100   |
| 12     | Operational suitability        | VFD Supported   |
| 13     | Origin                         | Imported / Local  |
| 14     | Warranty                       | Minimum 02 years or more  |

# All items/ products must be brand new with original packing

In case of DC Motors, built-in inverter is mandatory.

Specifications approved by esse on 29.09.2017.

con? In

Senior Technical Officer Purchase Cell Agriculture Department Lahore, Am

Annexure IV

#### TECHNICAL SPECIFICATION OF CENTRIFUGAL PUMP

| Sr. No.     | Items/Feature                  | Specification  |
|-------------|--------------------------------|--|
| Centrifugal | Pump                           | 4  |
| 1           | Materials                      | Impeller=Cast Iron, Housing= Cast Iron, Shaft= Stainless steel |
| 2           | Specific Speed                 | 2900 rpm   |
| 3           | Performance tolerance Standard | ISO9906  |
| 4           | PN Rating                      | PN16   |
| 5           | Connection Standard            | DIN/NEMA   |
| 6           | Quality assurance              | Third Party inspection / Testing report                        |
| 7           | Efficiency                     | Greater or equal to 60 %                                       |
| 8           | Origin                         | Imported/Local   |
| 9           | Discharge                      | As per site Requirement  |
| 10          | Head                           | As per site Requirement  |
| 11          | Warranty                       | Minimum 02 years or more                                       |

All items/ products must be brand new with original packing

Specifications approved by CSSC on 29-09-2017.

Senior Technical Officer Purchase Cell Agriculture Department Lahore. Any

moler

| Sr. No. | Items/Feature              | Specification   |
|---------|----------------------------|---|
| Surface | Motor                      |   |
| 1       | Туре                       | Surface Motor   |
| 2       | Materials                  | Cast Iron/Aluminum  |
| 3       | Specific Speed             | 2900 RPM  |
| 4       | IE Efficiency              | IE2 and above   |
| 5       | Insulation Class           | "F" The class F insulation system provides an exceptional margin of safety and ensures<br>a longer thermal life even in abnormal operating conditions |
| 6       | Rated Voltage              | 220-240/380-440 V   |
| 7       | Voltage Tolerance          | ± 5% V  |
| 8       | Phase                      | Single/three  |
| 9       | Ingress Protection         | IP55 - Protection against the powder/Protect against water jets   |
| 10      | Cooling Method             | IC411 fan cooled  |
| 11      | No of Poles                | Two   |
| 12      | IEC Standard               | IEC 60034-30:2008/IEC 60034-2-1:2007  |
| 13      | Operational<br>suitability | VFD Supported   |
| 14      | Frequency                  | 50 Hz   |
| 15      | Mounting                   | Foot Mounted  |
| 16      | Efficiency                 | 85% or more   |
| 17      | Origin                     | Local/Imported  |
| 18      | Warranty                   | Minimum 02 years or more  |

#### TECHNICAL SPECIFICATION OF SURFACE MOTOR

All items/ products must be brand new with original packing

Specifications approved by case on 29.09-2017.

" Localiv C

Senior Technical Officer Purchase Cell Agriculture Department Lahore.

## TECHNICAL SPECIFICATION OF SOLAR ARRAY PANEL STRUCTURE

| Sr. No | Item/Feature                        | Specification   |
|--------|-------------------------------------|---|
| 1      | Application                         | The structure carries solar modules straight to sunlight and provides manual tracking 2 axis  |
| 2      | Туре                                | Ground mounted (Pole) with manual or automatic tracking   |
| 3      | Material                            | Grade 60 Steel (for reinforcement of concrete only)   |
| 4      | Galvanization                       | 100 microns Hot Dipped Galvanization for mounting structure. All nuts and bolts installed to the whole structure must be of stainless steel. No drilling and cutting is allowed at site.  |
| 5      | Quality Standard                    | ISO 9001  |
| 6      | Wind bearing velocity               | 150 km/hr   |
| 7      | Tracking options                    | Seasonal and daily variations   |
| 8      | Civil Work                          | 1:2:4 Concrete mixture (≥ 70 cubic.ft. for single pole having capacity to bear up to 3.4 KW solar array, maximum number of 10 panels on a pole). Base 5'x 5'x 1', Concrete block 3'x 3'x 5'. Shuttering of bricks/metallic for base and concrete block.   |
| 9      | Top Structure                       | T-frame / middle pipe diameter 4", 3mm, 78 & 82 length with 2 angle adjusters of 3 holes. Side arms 2"x 2"x 5mm x 13feet or with horizontal pipe beams. Angle for PV adjustment 2"x2"x5mm, length depends upon panels or cam shaft provision for seasonal variations.   |
| 10     | Base Plate                          | Base plate 15"x15", 16mm thickness with 4-arrays of 12"x4"x6mm thickness.   |
| 11     | Main Pole                           | Main pipe diameter 5.5" (OD), 6mm thickness flange at 4 feet. 5-feet height. Flange with groove of 8mm with eight holes, with cap having 3mm thickness flange with 2 holes, with angle adjusters and pipe clips. Tracking of solar panels through grove surface (8 mm balls, 72 nos. minimum in groove). All nuts, bolts and other accessories to be of stainless steel. A piece of base plate equal to outer diameter of main pole will be removed and 360-degree welding of main pole to base plate will be done after fully inserting the main pole in the base plate. |
| 12     | Reinforcement Cage<br>in civil work | 4-J-bolts, 7/8" rod thickness, height 72", bend 06", 5 rings of 3/8" thickness, 12"x12" center to center  |
| 13     | Warranty period                     | 10 Years free   |
| 14     | Anti-theft provisions               | The mounting structure equipped with anti-theft screws/clamps to prevent removal of<br>any element of the structure (optional)  |
| 15     | Grounding & Earthing                | The PV System and the entire structure shall be properly grounded according to<br>Electricity Act of Pakistan. This is to ensure the requisite ohmic resistance and safety<br>of the PV System along with connected electrical appliances.  |

Note: Structural Drawings are attached as minimum reference purposes as Appendix A. Minor variations are allowed subject to department's approval. In case major variations are required on site, the structural and mechanical drawings would be prepared by SSCs and afterwards these design parameters will be verified at site by the Dispute Resolution Committee.

Specifications approved by cssc on 29.09.2017.

Senior Technical Officer Purchase Cell Agriculture Department Lahore. Am

Englander

# TECHNICAL SPECIFICATION OF ELECTRICAL CABLES FOR SOLAR ARRAY WIRING

| Sr.<br>No | Item/Feature  | Specification  |
|-----------|---------------|--|
| 1         | Application   | To carry current   |
| 2         | Туре          | Single conductor type, 99.99% Copper, Cross-sectional area of 4 mm <sup>2</sup> or higher, 1000 V<br>/ Class II (according to protection class II / 1000V, single core cable, tinned copper<br>conductor, XLPE Insulation, double EVA jacket (resistant to heat and cold, resistant to<br>ozone, UV, oil and chemicals), Temperature range: -40 to 90 ° C (Temperature Peak.<br>allowable: 120 ° C), Halogen free. DC cables shall be suitable for the environmental<br>conditions at the Project site, including UV protection and rodent protection. |
| 3         | Color Coding  | Positive: Red or brown.<br>Negative: Black or blue   |
| 4         | Cable losses  | Ohmic losses less than 1% for DC cables and 0.5% for AC cables   |
| 5         | Cable binders | Cable, cable binders, clamps and other fixing material must also be UV-resistant, made of polyethylene.  |

Specifications approved by esse on 29,08-2017.

Eng.

Senior Technical Officer Purchase Cell Agriculture Department Lahore.

# TECHNICAL SPECIFICATION OF POWER DISCONNET (CIRCUIT BREAKERS AND BREAKER

BOX)

| Sr. No | Item/Feature                    | Specification   |
|--------|---------------------------------|---|
| 1      | Application                     | To connect and disconnect the power and to enclose them in proper housing                           |
| 2      | Ingress Protection              | IP 54 or higher for breaker box   |
| 3      | Voltage                         | Have voltage ratings greater than the maximum circuit voltage                                       |
| 4      | Current                         | Have current ratings between 125% and 150% of the maximum design current for the<br>circuit         |
| 5      | Display                         | All power disconnect should include a clear visual indication of their state (ON/OFF or I/O)        |
| 6      | Alternate source<br>switch over | There must be a switch over to power the pumping system with grid or generator on request of farmer |

Specifications approved by CSSC on 29.09-2017.

-north

Senior Technical Officer Purchase Cell Agriculture Department Lahore. Agr